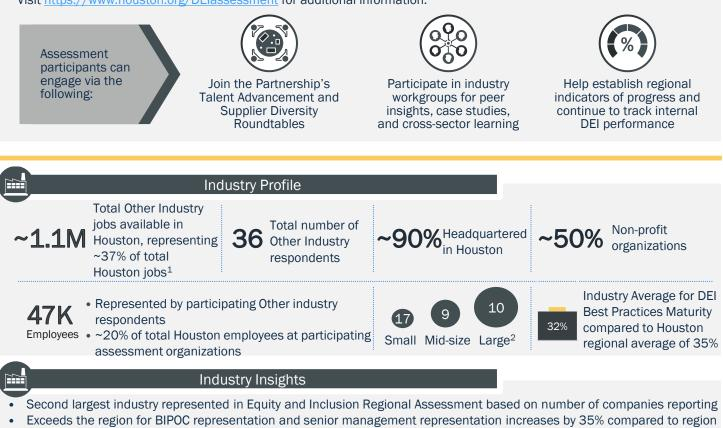
Industry Fact Sheet | All Other



The Greater Houston Partnership conducted the region's first Equity & Inclusion Organization Assessment from June-August 2021. The assessment measured progress on race and gender representation, supplier diversity, and 15 DEI Best Practice categories. The 120 organizations that participated in the assessment are a representative sample of the region's private sector companies, nonprofits, and public entities.

This fact sheet is designed to help companies from other industries better understand our regional baseline, identify shared ambitions, and develop individual and collective action plans to effect change.

Visit https://www.houston.org/DElassessment for additional information.

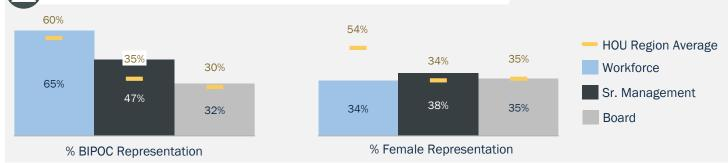


- Black Houstonians are hired and promoted at rates consistent with the census and senior management representation ranks in the top 3 compared to the remaining industries and makeup
- Hispanic Houstonian senior management representation ranks in the top 3 compared to the remaining industries
- Female representation ranks 5th for senior management in comparison to the remaining industries

All Other Industry Opportunities

- Proactive industry for responsible sourcing, goal is to become progressive and best practice
- Female representation at the workforce level declines by ~40% compared to Houston region
- Asian Houstonian workforce & management representation ranks in bottom five compared to the remaining industries

BIPOC (Black, Indigenous, People of Color) & Gender Representation



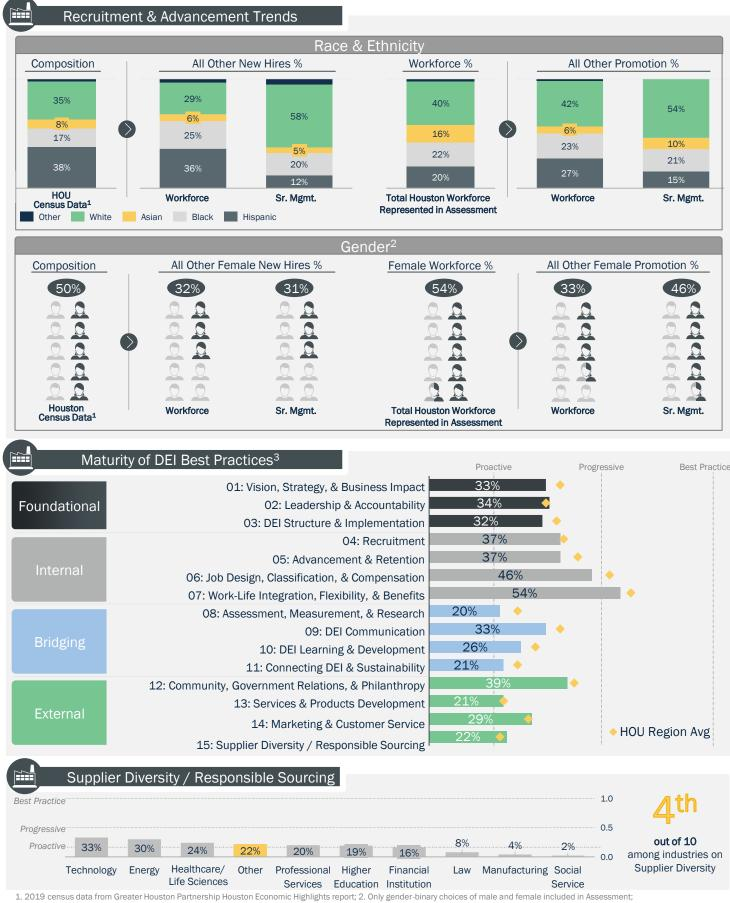
1. Using Texas Workforce Commission latest job categorization from 02'2021: Arts/Culture = 34,657, Construction = 193,062, Economic Development = 87,87, Other = 814,634 and Philanthropy = 1,208

2. Company sized based on number of employees: Small <250, Mid-size 250-1000, Large 1000+

Source: Greater Houston Partnership Equity & Inclusion Organization Assessment (June-August 2021, 120 organizations); Texas Workforce Commission, Quarterly Census of Employment and Wages; BCG analysis



togetnei Regiona Dacial Equity & Inclusion



 2. 2019 Certists data from greater Houston Partnership Houston Economic Highing its report, 2: only gender-onlary chlousion and remain included in Assessment, 3. Based on best practice categories defined by Global Diversity, Equity & Inclusion Benchmarks, Centre for Global Inclusion, 2021; 3a: "Progressive" = Implementing DEI systemically and showing improved results and outcomes beyond what is required or expected, 3b. "Proactive" = A clear awareness of the value of DEI; starting to implement DEI systemically. Source: Greater Houston Partnership Equity & Inclusion Organization Assessment (June-August 2021, 120 organizations); BCG analysis